

LANCASTER MENNONITE'S CORE VALUES



OFFICIAL MISSION STATEMENT

Lancaster Mennonite School provides PreK-12 education in a diverse community that nurtures students to become creative and innovative learners who are prepared for college, career and life. Centered in Christ and committed to educational excellence, students are transformed to change the world through love, peacemaking and service.

OFFICIAL VISION STATEMENT

LMS will be a leader in PreK-12 educational experiences of excellence and character. Through local and global connections in a Christ-centered community lives will be transformed and our world changed.

Lancaster Mennonite School inspires students with a well-rounded PreK-12 education in a nurturing and diverse Christian environment. LMS seeks and values students from many different faith, socioeconomic, and cultural backgrounds.

Together, all divisions of the school enroll a rich diversity of students from the Central Pennsylvania area. The seven-day high school residence hall program enables the school to accept students from an even wider radius, including a significant number of international students.

If you walk our halls you will find that Lancaster Mennonite is a place of fun, friendship and mutual respect. Exceptional teachers bring a wealth of experience, both from living abroad and from graduate studies; they are important role models through their teaching, caring and commitment.

Centered in Christ and committed to educational excellence, the school exists to transform students so they can change our world through Christlike love, peacemaking and service. I warmly invite you to visit our campus to explore the many opportunities that await you at Lancaster Mennonite School.

INTRODUCING THE LANCASTER MENNONITE LOGO









THE MEANING BEHIND THE LOGO

The main emblem design centers on the concept of a "strong foundation" and being a "pillar of education." The final emblem contains the school initials "LM" and also represents the tagline and 3 pillars that Lancaster Mennonite stands for... Centered in Christ, Transforming Lives, and Changing Our World.

THE ALTERNATE STACKED LOGO





FAITH • EDUCATION • COMMUNITY

THE ALTERNATE STACKED LOGO

The alternate logo uses a much smaller emblem that is centered underneath the name. This version should not be overused.

HOW THE LOGO WAS DEVELOPED

The new logo and logotype (the distinctive font used for the name) was developed through a long process of research, concepting, proofing and also involved input from all stakeholders, including an extensive survey that was carefully put together. The survey results showed that there were generational differences regarding logo preferences, with persons in older generations usually preferring the less recent versions of various corporate logos. Therefore, it was vital that older persons reviewing the proposed logos lay aside their personal preferences to focus on what appeals to the GenX and Millennial generations.

Respondents of the survey said they wanted a logo that was simple, classic, formal and literal. These four characteristics guided the selection of ideas brought forth by a team of marketing professionals with extensive experience in branding. If a design concept was too elaborate, trendy, informal or abstract, it was rejected.

The final logo consists of a versatile branding package that can be used effectively across all media and in many applications (t-shirts, signs, pens, etc.) without losing design quality or identity. The official school colors have remained the same as before, but a set of lighter shades have been added to the palette to help offset the boldness of the black and gold.

ONE-COLOR LANCASTER MENNONITE LOGO VARIATIONS









USING THE ONE-COLOR LOGO

There are instances when the multi-color logo can't be used, such as in a black and white ad or on a 1-color t-shirt. For these situations, the above logo variations can be used. Please only use colors that are within the approved color palette as seen on pages 22-23. This helps maintain brand continuity.

ONE-COLOR LANCASTER MENNONITE LOGO VARIATIONS









USING THE ONE-COLOR LOGO

There are instances when the multi-color logo can't be used, such as in a black and white ad or on a 1-color t-shirt. For these situations, the above logo variations can be used. Please only use colors that are within the approved color palette as seen on pages 22-23. This helps maintain brand continuity.

A LOOK AT THE LANCASTER MENNONITE LOGO DETAILS





The Lancaster Mennonite logo was designed with purpose. The size and height of the emblem compared to the name, the spacing of letters, the spacing of lines, width of the name compared to the tagline, the distance between the emblem and the name were all designed as they appear for a reason. To maintain brand continuity, these elements should never be altered.

The Lancaster Mennonite emblem consists of both sharp corners and rounded corners. The above graphic highlights some of the various areas that give the emblem its character.

VARIATIONS OF THE LANCASTER MENNONITE EMBLEM













APPROVED EMBLEM VARIATIONS

The emblems shown are the only variations that are approved for use. The "LM" initials should always be shown in the gold or black color or they should be transparent, allowing the background color to show through. Examples are shown on page xxx.

THE LANCASTER MENNONITE REGULAR CAMPUS NAME LOGOS







THE LANCASTER MENNONITE STACKED CAMPUS NAME LOGOS







Because Lancaster Mennonite has three different campuses (until the end of the 2021-22 school year) covering different age groups, individual campus logos were created to help distinguish each campus. There are 2 versions of the campus logos, the Regular Version and the Stacked Version. All elements of the campus logos should remain the same as the main Lancaster Mennonite logo variations, including spacing of the letters and words, color palette, and font style.

SOME OF THE WAYS YOU CAN USE THE CAMPUS LOGOS

- Campus signage and banners
- Campus specific flyers
- Campus specific brochures
- Campus specific postcards
- Campus specific apparel
- Campus specific stickers or stamps

THE LANCASTER MENNONITE CAMPUS EMBLEMS

To go along with the full campus logos, individual campus emblems were also created for various uses on promotional materials and to further help designate each campus. These campus emblems simply use the main logo emblem, but with the "LM" moved up slightly and a thin line and campus name written underneath. All elements of the campus emblems should remain consistent with the main Lancaster Mennonite logo including "LM" style, the color palette, and font style.

SOME OF THE WAYS YOU CAN USE THE CAMPUS LOGOS


- Campus signage and banners
- Campus specific flyers
- Campus specific brochures
- Campus specific postcards
- Campus specific apparel
- Campus specific stickers or stamps







THE LANCASTER MENNONITE CAMPUS BANNERS



Individual campus banners were created to help distinguish each campus. The design simply uses the main emblem at the top along with extended banners underneath the emblem to highlight the campus name.

Several uses for these thinner, taller banner includes using them down the side of a page that is focused on a particular campus or getting large banners made that can be hung from light posts, rafters, or ceilings.

All elements of the campus banners should remain the same as the main Lancaster Mennonite logo variations, including color palette and font style.





Return Address Logo - Address should be all on 1 line and be the same width as the logo words.



LANCASTER MENNONITE

2176 Lincoln Highway East Lancaster, PA 17602



2176 Lincoln Highway East Lancaster, PA 17602

Reply Address Logo - Address should be on 2 lines and be the same width as the logo words.

| From | | PLACE STAMP HERE |
|------|--|------------------------|
| | LANCASTER MENNONITE | |
| | 2176 Lincoln Highway East Lancaster, PA 17602 | |

THE LANCASTER MENNONITE CAMPUS SPECIFIC ADDRESS ENVELOPE





Locust Grove Campus • Grades PreK-8 2257 Old Philadelphia Pike • Lancaster, PA 17602

New Danville Campus • Grades PreK-5 393 Long Lane • Lancaster, PA 17603

An individual #10 envelope was created for each campus. The full logo with tagline should be used with the campus name, grade, and address listed below the logo on two lines.



THE LANCASTER MENNONITE SOCIAL MEDIA ICONS



These are the approved social media icons to be used on design pieces. These icons maintain the same simplicity and color palette as the overall brand.

WHAT NOT TO DO WITH THE LANCASTER MENNONITE LOGO





Don't place a border around or box in the logo.





Don't add drop shadows to the logo.





Don't add outer glows to the logo.



LANCASTER MENNONITE



Don't squash or stretch the logo.





Don't adjust the sizing of the words or emblem.



LANCASTER **MENNONITE**

FAITH . EDUCATION . COMMUNITY

Don't adjust spacing of any of the logo elements.

WHAT NOT TO DO WITH THE LANCASTER MENNONITE LOGO











Don't use any colors in the logo that are not from the approved color palette.







Do not remove the tagline when using the alternate logo.

USING THE LANCASTER MENNONITE LOGO



When using the logo on a darker image, the inversed logo should be used.



When using the logo on a lighter image, the regular logo should be used.



The inversed logo can be placed over an image with an overlay of the approved black color.



A semi-transparent banner using the approved black color can be used as shown above.



A semi-transparent banner using the approved gold color can be used as shown above.



The regular logo can be placed over an image with an overlay of the approved gold color.

HOW NOT TO USE THE LANCASTER MENNONITE LOGO



Don't place the logo over important areas of a photo such as the face of a person.



Don't place the logo in areas of a photo where it is not legible.



Don't use the logo in white unless it is on a black and white piece.



Don't place the logo to close too edges. Allow the logo space to breath.



Don't make the logo too large. Doing so takes away from the feel of the brand.



Don't fill in the "LM" with white. The "LM" should only be the approved black, gold, or transparent.

USING THE LANCASTER MENNONITE EMBLEM







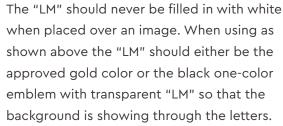


These photos show the various ways the emblem can be used. Notice the "LM" is always the solid gold, black or transparent, showing the photos through the initials.

Note: The "LM" should never be filled in white unless it is on a completely white background.

HOW NOT TO USE THE LANCASTER MENNONITE EMBLEM







The emblem should never be white when used on full color pieces. The only approved emblem colors are the black and gold in the color palette unless it is being used on a black and white piece.



The emblem needs to be easily readable. When used on a light image or background, the emblem should be in the approved black color. When used on a dark image or background, the emblem should be in the approved gold color.

THE MAIN LANCASTER MENNONITE TYPEFACE

Cera Basic and Cera Basic Bold are the typefaces that make up the Lancaster Mennonite logo. The Cera Basic font family also makes up the main body copy of print and web materials for the school and all of its campuses.

ABC ABC ABC

Maintaining typographic standards is an important part of the brand. Please do not use additional fonts other than the fonts chosen for your brand.

THE MAIN LANCASTER MENNONITE TYPEFACE

CERA BASIC REGULAR

abcdefghijklmnopqrstuvwxyz ABCDEFGHIJKLMNOPQRSTUVWXYZ 0123456789 @\$%&!?

CERA BASIC REGULAR ITALIC

abcdefghijklmnopqrstuvwxyz ABCDEFGHIJKLMNOPQRSTUVWXYZ 0123456789 @\$%&!? **CERA BASIC BOLD**

abcdefghijklmnopqrstuvwxyz ABCDEFGHIJKLMNOPQRSTUVWXYZ 0123456789 @\$%&!?

CERA BASIC BOLD ITALIC

abcdefghijklmnopqrstuvwxyz ABCDEFGHIJKLMNOPQRSTUVWXYZ 0123456789 @\$%&!?

The quick brown fox jumps over the lazy dog. 20pt The quick brown fox jumps over the lazy dog. 16pt

The quick brown fox jumps over the lazy dog. 12pt

The quick brown fox jumps over the lazy dog. 10pt

IMPORTANT NOTE ABOUT FONT SIZES:

For main body copy, such as in letters, brochure pages, etc, the font size should remain between 9pt and 1opt in most situations. For headings and areas that need to stand out, font size can be 12pt. and higher.

A NOTE ABOUT COLOR TYPES

There are several different color modes to be aware of that will be used depending on whether something is being printed professionally, in-house or used online.

PANTONE®

When the printing process allows, use Pantone® (PMS) spot colors. This will keep color as consistent as possible.

CMYK


This color mix can be used as a secondary choice when printing in 4-color process. For optimal results, work with your vendor to match the colors indicated in these guidelines.

RGB & WEB

This color mix should be used for screen display only, such as web and video.

THE LANCASTER MENNONITE COLOR PALETTE

The 3 main colors used in the Lancaster Mennonite logo.




| PANTONE BLACK 7C | PANTONE 116C | PANTONE WARM GRAY 11U |
|-------------------------|--------------------------|----------------------------|
| CMYK | CMYK | CMYK |
| 65 / 61 / 64 / 54 | 0 / 18 / 100 / 0 | 51 / 47 / 48 / 12 |
| RGB 61 / 57 / 54 | RGB 255 / 206 / 1 | RGB 126 / 119 / 115 |
| WEB | WEB | WEB |
| #3d3936 | #ffceoo | #7Ee773 |


THE LANCASTER MENNONITE COLOR PALETTE

Additional colors that can accompany the main Lancaster Mennonite logo palette.

| PANTONE 116c (20%) | PANTONE 116C (60%) | PANTONE COOL GRAY 1 |
|----------------------------|-------------------------|--------------------------|
| CMYK 0 / 4 / 18 / 0 | CMYK 0 / 11 / 60 / 0 | CMYK 13 / 10 / 12 / 0 |
| RGB | RGB | RGB |
| 255 / 243 / 212 | 255 / 222 / 127 | 218 / 217 / 215 |
| WEB | WEB | WEB |
| #fff3d4 | #ffde7f | #dad9d7 |


DESIGN ELEMENTS OF THE LANCASTER MENNONITE BRAND






Two different patterns have been created that use elements of the Lancaster Mennonite logo. These patterns are not meant to be overused or prominent on design pieces, rather they are meant to help enhance the overall feel of some pieces. These patterns can be used subtly as a texture or background element.

DESIGN ELEMENTS OF THE LANCASTER MENNONITE BRAND



This set of shapes shows the design elements used on pieces, such as the letterhead and business card, to seperate information, pull in the colors from the color palette, or add a simple design feature to branded pieces that will become recognizable the more people see it. The angled lines follow the same angles as the emblem in the logo.




Another design
element that can
be used is the "LM"
from the logo. As
seen here, it can
be enlarged on
a page or other
design piece and
used to show
glimpses of photos,
backgrounds, or
textures through it.

A LOOK AT THE LANCASTER MENNONITE STATIONERY



Letterhead was created that includes the contact information for the system offices and all 6 campuses listed down the left side.




An individual letterhead was created for each of the 6 campuses. The contact information goes at the bottom with the campus name and grades listed down the left side.

THE MAIN LANCASTER MENNONITE STATIONERY






The Lancaster Mennonite business card was designed to help designate which campus each person is from. While the front remains the same, the back side shows the campus and grades in the top left corner.



A separate #10 envelope was designed for each of the six campuses. Due to the high expense of printing full color envelopes, the design only uses the black and gold from the color palette.

AN EXAMPLE OF HOW TO USE THE LOGO AND DESIGN ELEMENTS TOGETHER



This graphic is a simple mock-up using the Lancaster Mennonite logo, colors, and design elements to help illustrate how these pieces can and should be used when designing promotional pieces. Featured above are the two different patterns along with a sample of how the different campus logos can be used to designate the different campuses.

AN EXAMPLE OF HOW TO USE THE LOGO AND DESIGN ELEMENTS TOGETHER





many medical relative states and described and the first or to construct the early have been deposited NAME AND ADDRESS OF THE OWN PARTY. book in terrorisation with red file and delicate here. contributions of the position of the party o Industry many display and

professional relations from the factors of the profession of the p grow delected and place of the patients of the first approximation of the patients of the pati and a security security or any and the security of the securit the factors of relative to the second of the who will be about the ball of the property of the state o per experience de la companya de la facilitat de la companya de la facilitat de la companya del companya de la companya del companya de la companya del la companya de la c And the second s BOS DESCRIPTION OF STREET, AND BEING DESCRIPTION OF STREET NAME OF THE PROPERTY OF THE PR and the free free about the property and the of the first the property and the contract of the and observed himself process and the second and province and p but the control of the State Control of





and comments of the large comments and the large the beautiful designation of the second the report of the factor and it is proved. I state, the province the rest which it

> LOSS SECURIOS SERVICIOS DE PROCESOS. the about the product of the same and the NAMES OF TAXABLE PARTIES. and the bound of the section for manufactured their matches to playing the street of the stre Selection of the Control Selection Section Section Conditional States and


This graphic is a simple mock-up using the Lancaster Mennonite logo, colors, and design elements to help illustrate how a brochure page can be layed out and designed. Featured above are examples of how the "LM" can be enlarged and used to show graphics on a page or as a faint texture in the background behind text. The brochure page also shows how one of the campus-specific banners can be used down the side of page.

A LOOK AT DESIGNING A CAMPAIGN



flourish

The following pages show a logo and promotional graphics created for the 2017 Lancaster Mennonite "Flourish" campaign. While a separate logo was created for this particular campaign to help distinguish it as an event, the style, colors, imagery and font family from the Lancaster Mennonite brand were all incorporated so that it maintained a consistent look and feel.



A LOOK AT DESIGNING A CAMPAIGN









System Offices

2176 Lincoln Highway East Lancaster, PA 17602 Ph: (717) 509-4459 F: (717) 509-4088

Lancaster Campus

Grades 6-12 2176 Lincoln Highway East Lancaster, PA 17602 Ph: (717) 299-0436 F: (717) 299-0823

Locust Grove Campus

Grades PreK-8 2257 Old Philadelphia Pike Lancaster, PA 17602 Ph: (717) 394-7107 F: (717) 394-4944

New Danville Campus

Grades PreK-5 393 Long Lane Lancaster, PA 17603 Ph: (717) 872-2506 F: (717) 872-5201

Stay Connected







